





### LUXURY BOATS, DESIGNED TO FULFILL YOUR DREAMS



*Our Flagship model Todomar 43 was designed in Florida, but made for the harsher seas of the Caribbean.* 

### <u>21</u>

#### TODOMAR X

*Our Todomar X uses our past experiences and amplifies every finishing touch to provide a truly unique hull.* 

### **29** Todomar 38

With its Dynamic hull and its deep V Hull. Our Todomar 38 offers exceptional agility at sea, great fuel consumption and different layouts to enjoy your boat.

### **37** TODOMAR 34

A Smaller version of our 38 but keeping the same beam means that our 34 packs many features in one boat.

### **43** TODOMAR 30

*Our Todomar 30 has many features that make it a great option for you. It boasts a great size bathroom inside the console.* 

### **TODOMAR BOATS**

Tailored to fulfill your dreams, our boats are built to the highest quality and international standards. Our boats are perfect for any adventure you and your family will embark on. We pride ourselves on being designed for the roughest Caribbean seas providing a smooth and dry ride on any type of waves. Further, we combine the elegance of the European style boats but with an American type go fast, solid, and well built structure and electrical system.



At Todomar we build boats that tailor to your specific needs, with different layout options and details, our craftsmen will build the boat of your dreams.

0







Our boats are made to take care of your most precious treasure: your family. Our Deep V hulls will provide safety and happiness in any adventure you and your loved ones undertake.



Our Flagship model Todomar 43 was designed in Florida, but made for the harsher seas of the Caribbean. This boat provides versatility, power, comfort, elegance and can be built to either fishing, cruising with the family configuration or a combination of both.

enhance your boating experience.

Our 43's Deep V hull provides an equilibrium between agility, speed, performance and efficiency. At higher speeds, it sticks to the water to provide a dry and comfortable ride that will thrill and awe any user. You will be amazed of its overall ride, comfort, attention to detail, and the different options/layouts available to you.

The interior cabin provides a comfortable berth or seating option to entertain and cool off from a hot sunny day. In addition, it provides an easy access to the head and multiple equipment to



**TODOMAR 43** | 15



#### Features Todomar 43

- A. Option of three or four engines
- B. Large Helm area tailored to fit all your necessary equipment
- C. Large cabin with an option of a bed or U shaped seating for entertainment along with an ensuite bathroom
- D. Dive door for fishing and easy access on the boat
- E. Summer Kitchen option, although many other options available
- F. Multi-purpose bow for entertainment

## DECK PLAN TODOMAR 43 – STANDARD LAYOUT











## OTHER DECK OPTIONS TODOMAR 43

## OTHER DECK OPTIONS TODOMAR 43



DOUBLE HELM SEATS WITH

1

SUMMER KITCHEN

WALK AROUND + SUMMER KITCHEN L SHAPED SEATING AFT

0

·· ① ·

11 .

.



WALKAROUND WITH DROP DOWN SEATING FOR FISHING

2

ASYMMETRICAL LAYOUT WITH SUMMER KITCHEN AND L SHAPED SEATING AFT

#### **TECHNICAL SPECS**

L.O.A: 43 FT with pulpit
Beam: 11,80 FT
Weight: 23.009 lbs

#### HULL AND DECK

- Hull laminated with Biaxial fiberglass. • Deck in Fiberglass Deck paint: Gelcoat Color:White

#### STATEROOM

- Bed (U shaped setting available as an option)
- Interior furniture in PVC and laminate
- Granite on entrance counter and opposite counter
- En suite bathroom includes:
- Shower head
- Faucet for wash basin
- Granite countertop
- Dometic head 12V
- Acrvlic mirror in door
- Acrylic mirror to Access electrical system

#### **DECK FLOORING**

 Painted non skid • EVA type floor matt

#### HELM COCKPIT SEATING

• 3 High performance bucket seats with flip up bolsters

#### HELM

- White Gelcoat finish
- (1) Acrylic windshield
- (1) Step up platform
- (1) Glove compartment with USB plug

Fuel Capacity: 500 Gallons Water tank capacity: 120 Gallons Engines: 3 Mercury 300 HP - (4) 450 HP

#### COOL BOXES

- Insulated Gel coat finish:
- (1) port beside bow sunpad
- (2) Aft behind aft bench seat
- (1) Mid ship on the starboard side

#### STORAGE

- White Gel coat :
- (3) Storage boxes below bow seating
- (3) Storage boxes below aft seating
- (1) Storage box in deck floor
- Storage boxes aft beside aft cool boxes

#### HARDTOP AND HAND RAILS

- (1) Sport aluminum structure
- (1) Fiberglass hardtop with integrated speakers
- (1) Stainless Steel hand rails bow
- (1) Stainless steel hand rail for dive door

#### FUEL TANK

- Material: Naval Aluminum
- Capacity: 500 gallons
- (3) Engine suctions
- (1) Fuel level sensor
- (3) Fuel filters
- (1) Fuel air separator
- If 4 engines are selected, quantities change as well

#### AFT STANDARD SEATING

- (1) L shaped forward facing seating
- (1) Bench seat looking aft behind cockpit seating

#### SPEED

3 Mercury 300 - 43 knots 4 Mercury 300 - 47 knots 4 Mercury 400 - 53 knots

#### ELECTRICAL SYSTEM

#### • Courtesy lights:

- (2) White lights in the head
- (2) Blue lights in aft bench seats
- (3) White lights in stateroom
- (1) Blue light in foward seating
- (3) Blue lights in walkway
- (6) Blue lights in hardtop
- (1) Red light for navigation centered above helm
- (2) House batteries
- (3) Engine batteries
- (1) Panel switch in helm
- (1) DC distribution panel
- (1) 4 1/2" Black compass
- 12V Plug for charging: (1) helm, (1) bow

#### LADDFR

• (1) Telescopic Ladder in the dive door recessed below the deck

#### FRESH WATER

- 4.5 gallons per minute water pump • Shower head in port side beside dive door
- (1) Grey water box

#### COMMUNICATION SYSTEM

• Complete set of navigation lights (1) Position light (1) Aft light (1) Green/red navigation lights • (1) VHF Radio with built in gps • (1) VHF antenna

#### **STABILIZER KIT**

- (2) Stabilizers: (1) port, (1) starboard
- (1) Switch with stabilizer position marker
- (4) Stabilizer harnesses

#### **BOW THRUSTER**

- (1) 12V Thruster
- (1) 18M Harness
- (1) Joystick
- (1) Battery

#### **STAINLESS STEEL**

• Cleats: (2) 8" bow cleats , (2) 8" aft , (2) on the sides of 6" and (4) removable pins on the sides

- (12) Stainless Steel cup holders:
- (4) At the helm
- (4) In the sunbed
- Latches and hinges on doors and hatches
- (3) Tow eyes
- (2) Fairleader
- (1) Stainless Steel fuel cap 1-1/2" (1) stainless steel water cap of 1-1/2"
- (2) stainless Steel tank exhausts

#### SOUND SYSTEM

- (1) Fusion Apolo AM/FM MS-UD770
- (6) 7.7" Fusion signature speakers flush in the hardtop
- (1) Amplifiers
- (1) USB/AUX

#### NAVIGATION SYSTEM

- (1) Raymarine Axiom 12" display with GOLD chart
- (1) Transducer in hull P79S

#### **BILGE PUMPS**

- (2) 2000 GPH bilge pumps
- (1) High water alarm

#### **NOTABLE OPTIONS\***

- Diesel generator
- Engine joystick
- Air conditioning
- SeaKeeper
- Summer kitchen
- EVA or synthetic teak
- Electric winch
- \* More options available.

#### todomar 43 | 19



dreams come true.

Т

FUE

## **TODOMAR X**

Our Todomar X comes after the success of our Todomar 43 and continues the same lines of innovation and design. Our Todomar X uses our past experiences and amplifies every finishing touch to provide a truly unique hull.

Our X gives a unique approach to the bathroom, with the asymmetrical model having the shower and the head completely separate. The aft rear facing seat gives it a great area to fish, or to relax while you watch your children play in the water. The asymmetrical model also allows users to enjoy a complete bed in the bow, have a big table to enjoy snacks with the family or you can remove the table completely to have more space available.

On the other hand, the X can be configured as a fishing machine with a T-top, full walkaround, a plethora of fishing rod holders, fishboxes, summer kitchen, retractable seats and more fishing options available. Proving once again that Todomar boats are built to make your

ENGINE		3 MERCURY 300 HP
UPGRADE		3 MERCURY 450 HP
UEL TANK	(BODO) E SOO	360 GALLONS
L.O.A.		41 FT
BEAM		10.80 FT

todomar x | 21



#### Features Todomar X

- A. Three helm seats and helm steps for great visibility and comfort
- B. Bow seating with three ways of enjoying it
- C. "U" shaped seating aft and space for everyone to sit comfortably
- D. Sun lounge aft

E. Head and shower separate for a drier use of the bathroom

### DECK PLAN TODOMAR X



STANDARD LAYOUT



LAYOUT FISHING







todomar x | 23

## TODOMAR X

#### **TECHNICAL SPECS**

L.O.A: 41 FT	
Beam: 10.80 FT	
Weight: 17.000 lbs	

#### HULL AND DECK

- Hull laminated with Biaxial fiberglass.
- Deck in Fiberglass
- Deck paint: Gelcoat
- Color: White

#### CONSOLE

- Console Paint: Gelcoat
- Color: White
- (1) Windshield in transparent acrylic
- (1) Glove compartment on top with USB port
- (1) Fiberglass footrest platform

#### **DECK FLOORING**

• Floor paint: Grit

#### HELM COCKPIT SEATING

• (3) High Perfomance bucket seats with flip up bolsters

#### AFT ROOM

• (1) U-shaped lounge bench located aft

• (1) Seat and backrests for aft lounge

#### **STABILIZER KIT**

• (2) Stabilizers: (1) port, (1) starboard

• (1) Switch with stabilizer position marker

Fuel Capacity: 360 Gallons Water Tank Capacity: 60 Gallons Engines: 3 Mercury 300HP - (3) 450 HP

#### COOL BOXES

- Insulated Gel Coat finish:
- Color: White
- (1) Pilot chair bench to starboard
- (1) Retractable on the pilot's seat bench
- (1) Port side

#### STORAGE

- White Gel Coat:
- (3) Storage boxes below bow seating
- (3) Storage boxes below AFT seating
- (1) Storage boxes below sundeck
- (1) Storage box in deck floor
- (1) Storage boxes in bracket bench

#### FUEL TANK

- Material: Naval Aluminum
- Capacity: 360 gallons
- (3) Engine suctions
- (1) Fuel level sensor 14"
- (1) Fuel air separator
- (3) Fuel filters (depends on the number of engines)

#### HARDTOP AND HAND RAILS

- (1) White sport aluminum structure
- (1) White fiberglass hardtopwith integrated speakers•
- (1) Stainless steel hand rails bow
- (1) Stainless steel hand rail for dive door

#### SPEED

3 Mercury 300 - 48 knots 3 Mercury 450 - 55 knots

#### BILGE PUMP

• (2) 2000 GPH bilge pumps • (1) High water alarm

#### LADDER

• (1) Telescopic ladder in the dive door recessed below the deck

#### COMMUNICATION SYSTEM

- Complete set of navigation lights:
- (1) Position light
- (1) AFT light
- (1) Green/red navigation lights
- (1) VHF antenna

#### ELECTRICAL SYSTEM

#### • Courtesy lights:

- (2) White lights in the bathroom
- (3) Blue lights in AFT bench seats
- (1) Blue light in forward seating
- (2) Blue lights located on the bow bench
- (5) Blue lights located in hallway
- (6) Blue lights located in hardtop
- (1) Red light for navigation centered above helm
- (2) Service Batteries
- (2) Engine Batteries
- (1) Panel Switch in helm
- (1) Compass

#### SOUND SYSTEM

• (1) Radio AM/FM • (6) 7.7" Speakers flush in the hardtop

#### FRESH WATER

- 4.5 GPM water pump
- Aft side shower head
- (1) grey wáter box

#### **BRACKET ROOM BENCH**

- (1) Bench room bracket facing the engines
- (1) Seats and backs for bracket bench

#### **EN SUITE BATHROOM**

- (1) Shower with head and tap
- (1) Fiberglass sink with tap and garnet
- (1) glass bathroom division
- Dometic Sanitary
- Silver acrylic mirror

#### THRUSTER SYSTEM

- (1) 12V Thruster
- (1) 18M Harness
- (1) Joystick
- (1) Battery

#### NAVIGATION SYSTEM

- (1) Raymarine Axiom 12" display with GOLD chart
- (1) Transducer in hull P79S

#### **NOTABLE OPTIONS\***

- Winche
- SeaKeeper
- Underwater lights
- Synthetic floor
- Audio upgrade
- Radar
- \* More options available



ENJOY THE BEST MOMENTS ON BOARD A TODOMAR

todomar | 27



With its Dynamic hull and its deep V Hull. Our Todomar 38 offers exceptional agility at sea, great fuel consumption and different layouts to enjoy your boat.

Our Todomar 38 exceeds the expectation of our most demanding users, and is without a doubt a joy to ride. Elegant and extremely seaworthy, our Todomar 38 will fulfill your every need. Available in different deck layouts, find which one will suit you best and we will make your dream boat come true.



todomar 38 | 29





Features Todomar 38 A. Bathroom inside the center console B. Comfortable Helm chairs C. Dive door and ladder



D. Bow sun bed (also open bow version available)

E. "L" shaped seating in the bow (different layout available)

### DECK PLAN TODOMAR 38 – STANDARD LAYOUT

todomar 38 | 31

#### **TECHNICAL SPECS**

L.O.A: 38 FT (11,58 m)	Fuel Capacity: 260 Gallons
<u>Beam: 10 FT (3 m)</u>	Water Tank Capacity: 60 Gallons
Weight: 13.500 lbs	Engines: 2 Mercury 300 HP - (3) 450 HP

#### HULL AND DECK

- Hand layup with matt and woven roving
- Deck in fiberglass.
- Deck Paint: Gelcoat
- Color: White

#### CONSOLE

- (1) Windshield in transparent acrylic.
- (1) Foot rest platform
- (1) Storage with USB port
- Integrated bathroom
- (1) Dometic Sanitary 12V
- (1) Fiberglass sink
- (1) Silver acrylic mirror with access to electrical system

#### PILOT CHAIR FURNITURE

• (2) High Performance Chairs

#### AFT AND BOW ROOM

• (1) Aft lounge bench

 $\boldsymbol{\cdot}$  (1) Bow bench opposite to integrated bench

#### SOUND SYSTEM

# (1) Apollo Radio AM/FM (4) 7.7" Speakers flush in the hardtop (1) USB/AUX

#### NAVIGATION SYSTEM

• (1) Raymarine Display Axiom 7" with chart

• (1) Transducer in hull P79S

#### STORAGE

- Paint: White Gelcoat
- $\cdot$  (5) Bench storage areas: (1) on the opposite bow bench
- $\boldsymbol{\cdot}$  (2) on a bench integrated into the console and (2) on aft room bench
- (1) Storage in the bow
- (1) Storage on the bow floor

#### FUEL TANK

- Material: Naval Aluminum
- Capacity: 260 gallons
- (2) Engine suctions
- (1) Fuel level sensor
- (2) Fuel Filters ( depends on the number of engines)

#### **ELECTRICAL SYSTEM**

- Courtesy lights:
- (2) White lights in the bathroom
- (2) White lights in AFT bench seats
- (1) White light located in bow bench
- (2) white lights located in the hallway
- (4) blue lights located in the hardtop
- (1) red light for navigation centered above helm
- (2) Engine batteries
- (1) Battery for general electronics
- (1) Panel Switch 8 positions in helm
- (1) Compass

#### STABILIZERS KIT

- (2) Stabilizers: (1) Port, (1) Starboard
- (1) Switch
- (1) Hydraulic pump

#### SPEED

2 Mercury 300 - 43 knots 3 Mercury 300 - 50 knots

#### COOL BOXES

- Paint: Gelcoat
- Color: white
- (1) Behind pilot chair bench
- (1) Beside pilot chair bench
- (1) Helm furniture
- (3) In AFT

#### LADDER

• (1) Telescopic ladder 4 steps

#### FRESH WATER

- (1) Shower pump 3.5 GPM
- (1) Side shower in port
- (1) grey water box

#### BILGE PUMP

- Complete set of navigation lights:
  (1) Position light
  (1) Bubble type stern light
  (1) Navigation light green/red
  (1) VHF Radio with GPS
- (1) VHF antenna

#### COMPARTMENTS

- (1) Furniture for fire extinguisher on deck side
- (2) Port side compartments
- (1) built-in trash can

#### HARDTOP AND HAND RAILS

- (1) White sport tech deck top
- (1) White fiberglass hardtop with white gelcoat paint
- (2) Aluminum handrails in bow
- (1) Side door handrails


#### STAINLESS STEEL

- (10) Cleats: (2) 8" bow, (2) 8" AFT.
- (1) On laterals 6" and (4) On side deck
- (12) Stainless steel cup holders in console cabinet Hinges and handles on each lid
- (3) 1/2" x 3-7/16" drag eyes
- (2) 4-3/4 x 3/4 removable plugs
- (1) 1-1/2" stainless steel fuel port
- (1) 1-1/2" stainless steel water intake.
- (2) 90° flush tank breather

#### **NOTABLE OPTIONS\***

- Synthetic floor
- Thermographic camera
- Underwater lights
- Audio upgrade
- Black acrylic on console
- \* More options available





A Smaller version of our 38 but keeping the same beam means that our 34 packs many features in one boat. Our 34 has a spacious head, and lots of area to entertain your guests. A side dive door gives you easy access and a comfortable way to board your boat. Our 34 is without a doubt a great option for you and your loved ones.

## TODOMAR 34



todomar 34 | 37







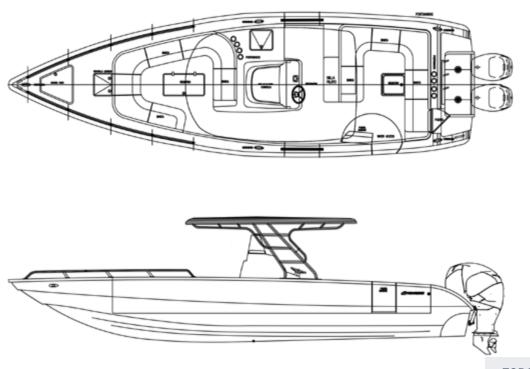


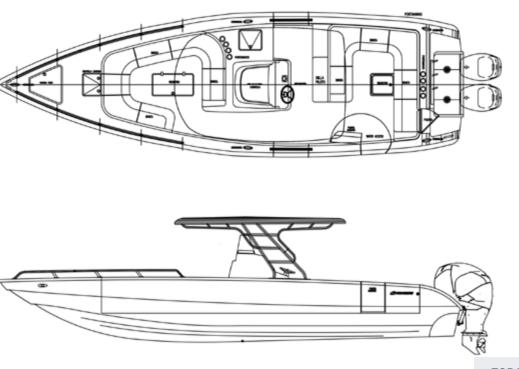




Features Todomar 34 A. Bult - in storage in bow B. Optional sunbathing in bow C. High performance pilot chairs

## DECK PLAN TODOMAR 34 – STANDAR LAYOUT





D. Built - in cabin bathroom

E. "U" shaped seating (other options available)

#### **TECHNICAL SPECS**

<u>L.O.A. : 34 FT</u>	
Beam: 10 FT	
Weight: 9.769 lbs	

#### HULL AND DECK

- Hard layup with matt and woven roving
- Deck in fiberglass
- Deck paint: Gelcoat
- Color: White

#### CONSOLE

- (1) windshield in transparent acrylic
- (1) Foot rest platform

#### AFT ROOM

- (1) Aft lounge bench
- (1) Double pilot seat•
- $\cdot$  (1) Storage unit in starboard with shelves under the pilot's chair

#### COOLERS

- Type of paint: Gelcoat
- ${\boldsymbol{\cdot}}$  Color: white
- (1) Aft lounge bench
- (1) Next to the pilot's chair
- (1) Furniture in console

#### STORAGE BOX

- Type of paint: Gelcoat
- Color: white
- (5) Storage: (3) Bow bench and (2) aft bench
- (1) Storage in Floor
- (1) Storage in the box

Fuel Capacity: 255 gallons Water tank capacity: 48 gallons Engines: 2 Mercury 300 HP - (3) 300 HP

#### FUEL TANK

- Material: Naval aluminum
- Capacity: 255 gallons
- (2) Engine suctions (depends on the number of engines)
- (2) Fuel filters
- (1) Fuel level sensor 17"

#### HARDTOP AND HANDRAILS

- (1) Arco Radar Structure in white aluminum
- (1) Roof in white canvas
- (2) Aluminum handrails in the bow with a height of 8 cm.
- (1) Side door handrail
- \*(1) Sport Structure in white aluminum (As optional)
- $\cdot$  \*(1) Hardtop in fiberglass painted in white Gelcoat (As optional)

#### LADDER

• (1) Telescopic ladder 4 steps

#### NAVIGATION SYSTEM

(1) Raymarine Display Axiom 7"
(1) Transducer in hull P79

#### STABILIZERS KIT

- (2) Stabilizers: (1) port, (1) starboard
- (1) Switch
- (1) Hydraulic pump

#### SPEED

2 Mercury 200 - 38 knots 2 Mercury 300 - 44 knots

#### SOUND SYSTEM

- (1) Radio AM/FM
- (4) Speakers 7.7" on the roof
- (1) conection USB/AUX

#### ELECTRICAL SYSTEM

- $\cdot$  (1) Panel switch 8 position in helm
- (2) Engine batteries
- (1) General Electronic Battery
- Compass
- Courtesy lights
- (1) Blue light located on the bow bench
- (2) White lights located in bathroom
- (2) Blue lights located in hallway
- (2) Blue lights located on the rear bench
- (4) Blue lights located on the roof
- (1) Red light located on the roof above the pilot's chair.

#### **BILGE PUMP**

• (2) 2000 GPH bilge pumps

#### DRAINAGE SYSTEM

- (1) 4.5 GPM Shower Pump
- (1) Bathroom sink faucet
- (1) Shower on aft side
- (1) Gray water box

#### COMMUNICATION SYSTEM

- Set of navigation lights:
- (1) position light located on the tower
- (1) Bubble AFT Light
- (1) Green/Red Bow Navigation Light
- (1) VHF Radio with built-in GPS
- •(1) VHF antenna

#### STAINLESS STEEL

- Cleats: (1) 8" bow (2) 8" AFT
- (2) on 6" sides
- Stainless steel cup holders: (4) in console furniture, (4) aft
- Hinges, handles and latches in stainless steel.
- (3) 1/2" x 3-7/16" drive eye
- (2) 4-3/4 x 3/4 fairleads
- (1) 1-1/2" Stainless Steel fuel inlet.
- (1) 1-1/2" Stainless Steel water intake.
- (2) 90° flush tank vents

#### **NOTABLE OPTIONS\***

- Synthetic floor
- Thermographic camera
- Underwater lights
- Audio upgrade
- Black acrylic on console
- \*More options available



Our Todomar 30 has many features that make it a great option for you. It boasts a great size bathroom inside the console. Further, its comfortable sunpad in front of the helm proves an ideal spot for your loved ones to catch some rays and feel the wind in their hair. Efficient and seaworthy, this boat proves to be a a great option to enter the Todomar world.



todomar 30 | 43





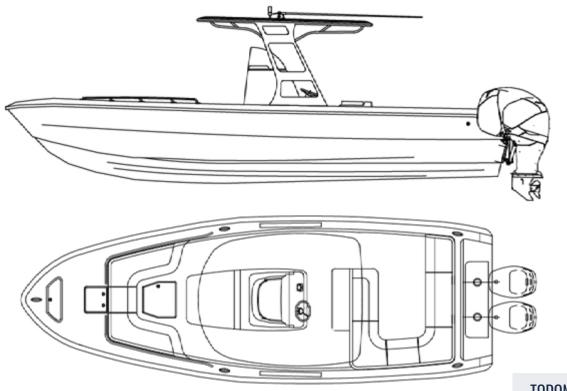


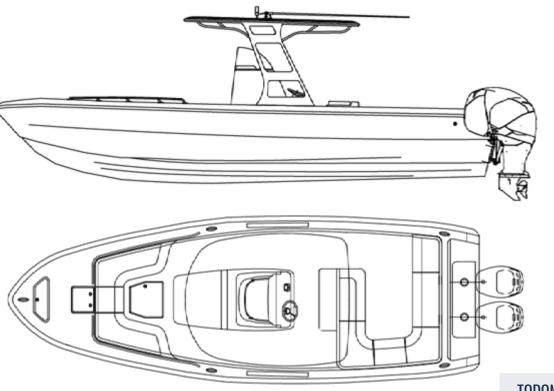






Features Todomar 30 A. "U" shaped seating aft (other options available) B. Sunbed in front of the console with storage C. "U" shaped seating in the bow plus the sunbed provides . maximum comfort





D. Bathroom inside the center console

E. View of the helm position from aft

### DECK PLAN TODOMAR 30 – STANDARD LAYOUT

#### **TECHNICAL SPECS**

L.O.A.: 30 FT Beam: 8,5 TF Weight: 7.876 lbs

#### CONSOLE

- Paint: Gelcoat
- Color: white
- $\cdot$  (1) bench with integrated sun bed on bow
- (1) windshield in transparent acrylic
- (1) foot rest platform in console

#### HULL AND DECK

- Hull in laminated fiberglass
- Fiberglass deck
- Paint: Gelcoat
- Color: White

#### FLOOR

• Paint: Sand

#### AFT AND BOW ROOM

- (1) Bow bench
- (1) AFT lounge bench
- (1) Comfortable pilot bench

Fuel Capacity: 125 gallonsWater Tank Capacity: 48 gallonsEngines: 2 Mercury 150 HP - (2) 300 HP

#### STORAGE

- Paint: Gelcoat
- Color: White
- (5) storage box: (3) bow bench y (2) AFT bench
- (1) storage box in deck floor
- (1) storage box in bow
- (1) storage box below sun bed

#### FUEL TANK

- Material: Naval aluminum
- Capacity: 128 gallons
- (2) Engine suctions
- (2) Fuel filters (depends on the number of engines)
- (1) Fuel level sensor

#### ELECTRICAL SYSTEM

- (6) Switch OFF-ON black key
- (2) Switch (ON)-OFF-ON black key
- (2) Switch ON-OFF-ON black key
- (2) Engine batteries
- (1) Battery for general electronics
- (2) Switch master placed on console's right side
- (1) Compass
- Courtesy lights:
- (2) Blue lights placed on bow bench
- (1) Blue light placed on AFT bench
- (2) Blue lights placed on hallway
- (1) Red light for navigation centered above pilot chair
- (1) Blue light placed above pilot's chair

#### SPEED

2 Mercury 115 - 34 knots 2 Mercury 150 - 38 knots 2 Mercury 200 - 40 knots

#### HARD TOP AND HANDRAILS

- (1) Hand layup with matt and woven roving
- (1) Roof in white canvas
- $\cdot$  (2) Aluminum handrail in the bow with 8cm height

#### LADDER

• (1) Telescopic ladder on AFT with starboard platform

#### **STABILIZERS KIT**

- (1) Port stabilizer
- (1) Starboard stabilizer
- (1) Hydraulic pump
- (1) Switch

#### COMMUNICATION SYSTEM

- Set of navigation lights:
- (1) Position light located on the tower
- (1) Bubble AFT light
- (1) Red / Green Bow Navigation light
- (1) VHF Radio with built-in GPS
- (1) VHF Antenna

#### COOL BOXES

- Paint: Gelcoat
- Color: White
- (1) AFT bench
- (1) Beside pilot's chair
  (1) Below pilot's chair
- BILGE PUMP
- (2) Bilge pumps 2000 GPH

#### **STAINLESS STEEL**

- Cleats: (1) on bow 8", (2) on AFT 8", (2) on sides 6"
- Stainless Steel cup holders: (4) console furniture, (4) on AFT
- Hinges, handles and latches in stainless steel
- (3) drive eye 1/2" x 3-7/16"
- (2) fairleads 4-3/4 x 3/4
- (1) Stainless Steel fuel inlet 1-1/2"
- (1) Stainless Steel water intake 1-1/2"
- (2) flush tank vents 90°

#### FRESH WATER

- (1) Shower pump 3.5 GPM
- (1) Shower in AFT side

#### SOUND SYSTEM

- (1) AM/FM Radio
- $\cdot$  (4) 6.5" speakers on the roof
- (1) Connection USB/AUX

#### NAVIGATION SYSTEM

- (1) Raymarine Display Element S 7"
- (1) Transducer in hull P79S
- (1) Chart

#### NOTABLE OPTIONS

- Synthetic floor
- Audio upgrade
- Underwater lights
- Display upgrade
- \*More options available



todomar 149



#### Más información



TODOMAR TODOMAR.COM